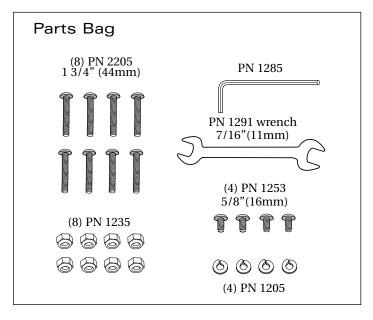
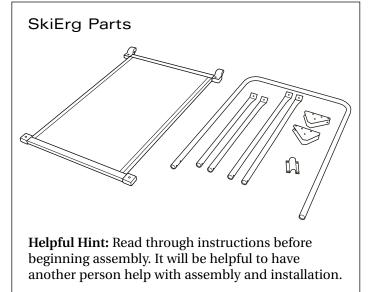
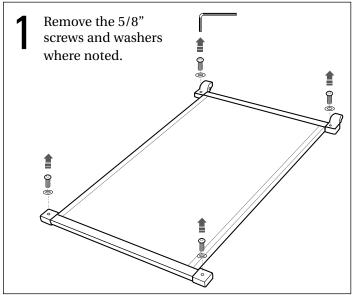
SkiErg

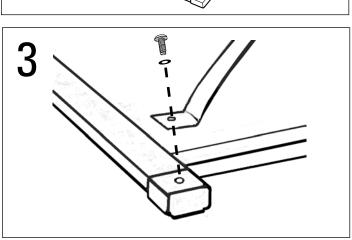
Floor Stand Assembly Instructions

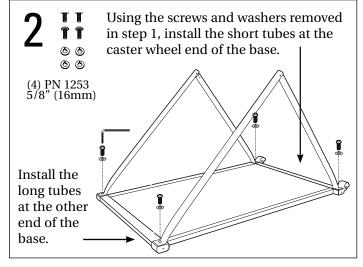
0411

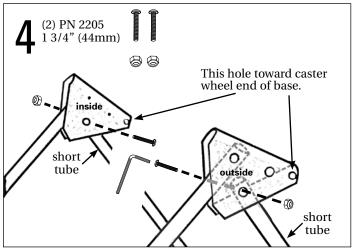










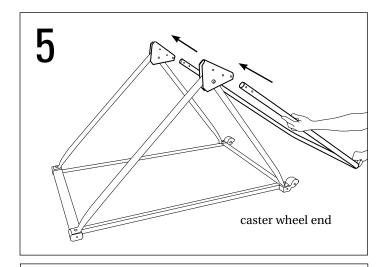


Install nuts to the outside of the floor stand. Finger tighten only.

SkiErg

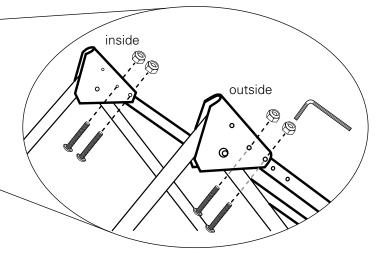
Floor Stand Assembly Instructions

0411



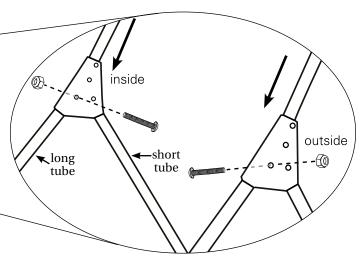
Install screws where indicated. Finger tighten only.

Note: Nuts should be installed on the outside of the floor stand.



Raise bar and install screws where indicated.
Finger tighten only.

Note: Nuts should be installed on the outside of the floor stand.





Floor Stand Assembly Instructions

0411

Helpful Hint: It will be helpful to have another person hold the SkiErg in place during the following steps.

