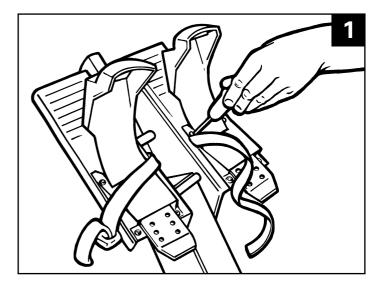
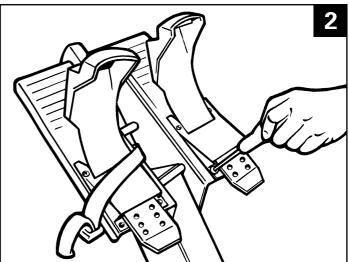
## Footstrap, Toe Piece and Flexfoot Removal

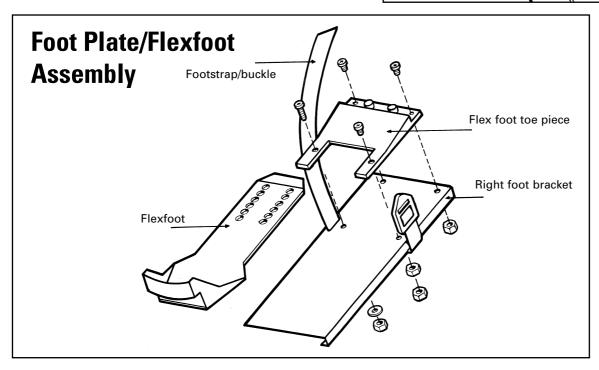
## **Tools Required:**

## Phillips head screwdriver 3/8" (9mm) spanner

- 1. Undo footstrap bolt using the Phillips screwdriver and 3/8" (9mm) spanner.
- 2. Undo the toepiece bolt using the Philips screwdriver and 3/8" (9mm) spanner.







Note: the Indoor Rower is built to Imperial measurements, however you may have to use the closest Metric tool available in the UK (shown in brackets)

